

# Cypress Elementary I Survey

4200 Kimber Drive I Newbury Park, CA 91320

Conejo Valley Unified School District

April 5, 2017

**NAC Architecture** 837 North Spring Street 3<sup>rd</sup> Floor Los Angeles, CA 90012 Contact: 323.475.8075 E-mail: lochoa@nacarchitecture.com Website: www.nacarchitecture.com

## **Existing Site Summary**

#### Neighborhood:

Cypress Elementary School is located in Newbury Park, bound by Kimber Drive to the north, Havenside Avenue to the east, and Cypress Park at the south. The campus is nestled in a residential neighborhood, with the closest major intersection at Borchard Road and South Reino Road.

#### Instruction:

Cypress Elementary School currently serves 335 students from Transitional Kindergarten through 5<sup>th</sup> grade. In addition to their general education instruction, the campus has a particularly successful Visual and Performing Arts program. Extracurricular and after-school programs include the Student Council and the Caring Cubs Club. Made possible by strong parent and community involvement, students benefit from The Art Master's Program, Carnival, and family nights.

#### Summary of Facilities:

Built in 1974, the Administration Building, classroom buildings and restroom buildings are largely well maintained and in good working condition. These structures are quite unique in character and material. Their circular, petal-like forms and masonry construction create a campus that is warm and intimately scaled. Wood framed walkways and wood trellises provide cover for the students. They are, however, weathered and in need of repair. The Multipurpose Building was constructed in 1994, and provides adequate facilities. The attached lunch shelter does not provide sufficient shade and is undersized for lunchtime needs. The circulation space between the kindergarten classroom building and the Multipurpose Building proves inadequate during congested lunch periods.

The main exterior play areas are generous. To the south and east of the campus core are striped hardcourts and two play structure zones. Southeast of that is a turf playfield. At the center of the classroom buildings is a sheltered courtyard that several classrooms open onto.

#### **Building Systems:**

Multi-zone HVAC equipment is used on the campus, one unit per building. Approximately 90 percent of the equipment is original. The plumbing system appears to be well maintained and functioning adequately. Electrical service to the site is original but still appears adequate. Lifecycle replacements of electrical system components such as transformers, switchgear and panels are anticipated and recommended by the recently completed Facility Condition Assessment (3/21/2016 draft version).

### <u>Technology:</u>


The campus technology needs are largely met. Classrooms are equipped with Promethean boards (interactive whiteboards), and they are working well. There are some concerns however about the performance of the recently installed Wi-Fi; staff believes inadequate bandwidth may be the issue.

### Energy:

There are currently no renewable energy systems installed on campus. Gas and electricity use across the past 3 years are relatively consistent indicating similar demands and the unlikelihood of gas leaks and/or errant electricity use. Water use data for the past 3 years does indicate a steady declination. This could be attributed to water reduction measures taken in response to the recent state drought. It could also indicate previous leaks and/or excessive water use that have recently been corrected.

### Site Attributes:

The masonry, exposed wood and organic shape of the main structures on campus set this school apart from others in the District. The diversity of play spaces on the site create for a varied outdoor environment, where students sit and read, or jump and run. The adjacency to Cypress Park provides opportunities for Joint Use and extended areas for play if needed by the school. Inside the buildings, classrooms are adequately sized. The unique hexagon shaped rooms provide teachers opportunities to create multiple 'fronts' to their classroom.



Cypress Elementary I Survey

4200 Kimber Drive I Newbury Park , CA 91320 Conejo Valley Unified School District Table of Contents & Executive Summary

#### Table of Contents

**Cover Sheet** 

Table of Contents / Executive Summary

**Executive Summary** 

**Complex Context Map** 

#### **INSTRUCTIONAL INFORMATION**

**Project Location Plan & Data** 

Instructional & Campus Summary

**Existing Campus Plan** 

**Existing Campus Building Data** 

**Existing Campus Building Use - First Floor** 

**Existing Campus Image Key Map** 

**Existing Campus Images** 

**Existing Campus Images** 

**Existing Campus Images** 

**Specialized Program** 

FACILITY INFORMATION

**Facility Certification Requirements** 

Site Challenges & Proposed Site Modernization Summary

**Drop-off Points and Circulation** 

Facility Accessibility

Energy Use

**Core Facilities Data** 

TECHNOLOGY

**Campus Technology** 

**Campus Technology Continued** 

PROJECT REQUESTS


**Observations Summary** 

## **Existing Site Summary**

#### Site Opportunities:

There are several areas of opportunities on the campus. The geometry and placement of buildings create pockets that are difficult to supervise. Control of key access points across the site may be implemented to prevent students from gaining roof access. To improve lunch functions, there is a great potential to expand the lunch area and improve the quality of the lunch shelter. The kindergarten play area is another zone that would benefit from being enlarged. The tight circulation between the kindergarten building and the lunch shelter/MPR would benefit from being re-worked. While there is ample playground acreage, the site lacks landscaping and shade trees. Coupled with sloping and drainage concerns by the restroom building, there is an opportunity to improve the school's hard and soft scape.

	T
0.0	С
1.0	T
1.1	E
2.0	С
	IN
3.0	Ρ
4.0	In
5.1	E
5.2	E
6.0	E
7.0	E
7.1	E
7.2	E
7.3	E
8.0	S
	F
9.0	F
10.0	S
10.0	S
10.1	D Fa
10.2	E
12.0	с С
12.0	T
13.0	C
13.1	C P
14.0	_
14.0	0



Cypress Elementary I *Survey* 4200 Kimber Drive I Newbury Park , CA 91320 Conejo Valley Unified School District

Table of Contents & Executive Summary

#### able of Contents

over Sheet

 Table of Contents / Executive Summary

xecutive Summary

Complex Context Map

#### **NSTRUCTIONAL INFORMATION**

Project Location Plan & Data

nstructional & Campus Summary

xisting Campus Plan

xisting Campus Building Data

xisting Campus Building Use - First Floor

xisting Campus Image Key Map

xisting Campus Images

xisting Campus Images

xisting Campus Images

pecialized Program

ACILITY INFORMATION

acility Certification Requirements

Site Challenges & Proposed Site Modernization

Prop-off Points and Circulation

acility Accessibility

Energy Use

ore Facilities Data

ECHNOLOGY

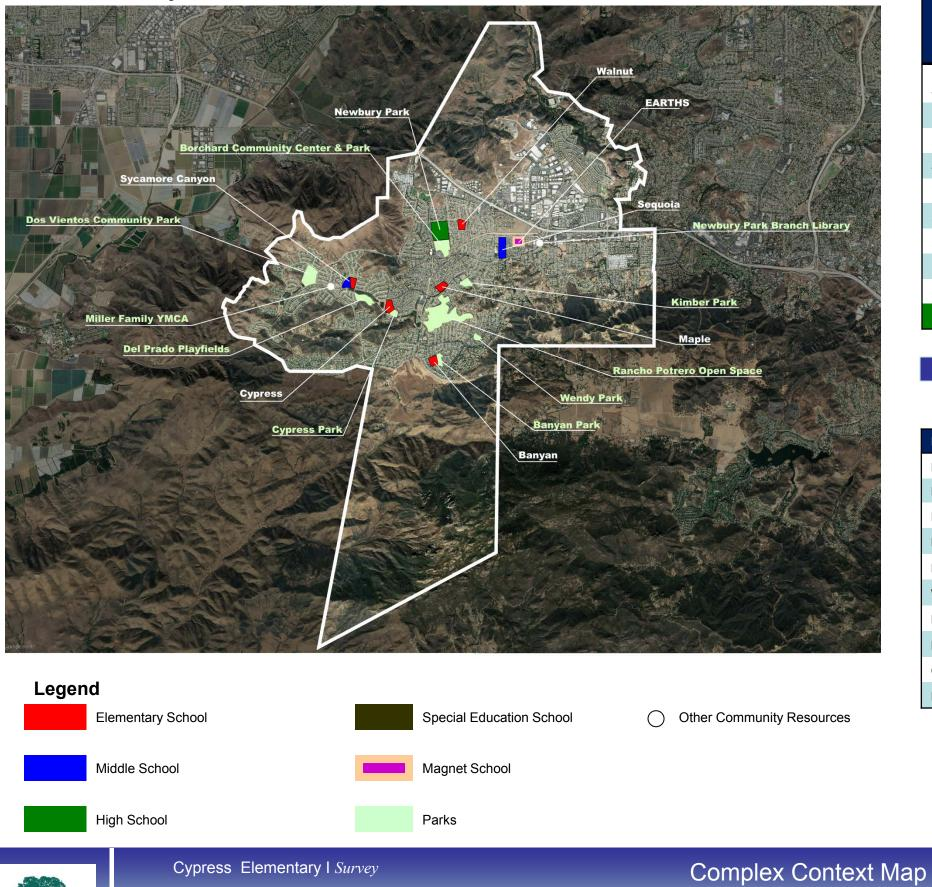
ampus Technology

ampus Technology Continued

ROJECT REQUESTS

bservations Summary

## **CVUSD Newbury Park Cluster**



4200 Kimber Drive I Newbury Park , CA 91320

CVUSD


	CVUSD Newbury Park	Cluster Sites	
LOCATION CODE	SITE NAME	SCHOOL MANAGEMENT SERVICES SITE TYPE	GRADE LEVEL CONFIG
41-135	EARTHS MAGNET	Elem. School	K- 5
30-230	WALNUT ELEMENTARY	Elem. School	TK- 5
20-140	MAPLE ELEMENTARY	Elem. School	K- 5
4-030	BANYAN ELEMENTARY	Elem. School	K- 5
11-070	CYPRESS ELEMENTARY	Elem. School	TK- 5
25-190	SEQUOIA MIDDLE SCHOOL	Middle School	6- 8
26-195	SYCAMORE CANYON SCHOOL	Elem. School	K- 5
39-196	SYCAMORE CANYON SCHOOL	Middle School	6- 8
22-160	NEWBURY PARK HIGH SCHOOL	High School	9-12
9	Total Sites		


DESCRIPTION	LOCATION	CITY
Dos Vientos Community Park	4801 Borchard Rd	Newbury Park
Del Prado Playfields	402 Calle Del Prado	Newbury Park
Rancho Potrero Open Space	Lynn Rd./ Rancho Dos Vientos	Newbury Park
Kimber Park	3295 Bear Creek Dr.	Newbury Park
Borchard Community Center & Park	190 N. Reino Rd.	Newbury Park
Wendy Park	815 American Oaks Ave.	Newbury Park
Newbury Park Branch Library	2331 Borchard Rd	Newbury Park
Miller Family YMCA	320 Via Las Brisas	Newbury Park
Cypress Park	459 Havenside Ave.	Newbury Park
Banyan Park	3605 Erinlea Ave	Newbury Park

## CVUSD Newbury Park Cluster Sites

## **Community Resources**







Cypress Elementary I *Survey* 4200 Kimber Drive I Newbury Park , CA 91320 Conejo Valley Unified School District

Project Location Map

Cypress Elementary

		N	umber of	Projections							
	Grade/	Total # of			Modulars	5	Capacity	Teaching Stations			
K-12 School Eacility	Туре	Teaching stations	Permanent	Quality Modular s	Owned Portable s	Leased Portable		Rms Utilized	Ratio	Capacity Needed	
			As used	for the 1	5/16 Sch	ool Year		Bas	sed on 16	6/17	
	Jr K	0			~ ~ ~ ~			0	20.00	0	
"K – All Day w/wkrm	к	4	4				80	з	22.00	59	
1-3 inclds EL, empty	1-3	14	13		1		280	7	22.00	153	
"4-5 inclds comp lab	4-5	6	6				180	3	30.00	90	
	SDC	0	0			0		0	0		
	LC	1	1					1	0		
	LAB	1	1			0		1	0		
Sub-Total K-5	94	26		0	1	0	540	15		303	

#### ENBOLI MENT HISTORY - 2nd Month Benort

			LINIOLL		oronn	- FUR IN	onanne	port												
Grade	2017	2016	2015	2014	2013	2012	2011	2010	2009	2008	2007	2006	2005	2004	2003	2002	2001	2000	1999	1998
Jr K		42	43			2			0		2		÷		2 ÷	1. A	16		¥.	-
к		48	59	35	63	73	49	51	64	83	73	77	86	82	65	67	63	113	76	57
1		55	38	64	63	52	52	66	74	69	82	92	86	71	68	66	78	94	87	56
2		40	62	54	46	58	75	73	65	77	91	83	75	72	69	75	76	93	79	60
3		55	49	44	56	78	67	67	73	94	78	85	73	80	85	77	66	86	79	63
4		55	40	52	79	73	67	73	88	78	82	70	82	88	71	74	69	80	72	62
5		40	52	79	73	72	73	83	80	80	65	79	88	67	73	69	53	86	67	48
6					0	0	0	0	18	0	0	0	0	0	0	0	0	0	0	25
Total Elem	0	335	343	328	380	406	383	413	462	481	471	486	490	460	431	428	405	552	460	371
Special Ed		0	0	0	0	0	1	0	0			12000202					1	2	2	4
TOTAL	0	335	343	328	380	406	384	413	462	481	471	486	490	460	431	428	406	554	462	375

				PRINCIP	AL PRO	JECTION	IS				
	For	ecast				Primary 8	Teac	her Calcu	lation	15-16	14-15
Grade			4/23/2015	5/26/2015	8/18/2015	Upper				Budget	Staffing
	Students	Teachers				Totals	21.50 30.00		Students per class	Calc	
Special Ed									2		
TK			43	40	41	41	2.00		21	2	
к	39	1.81	49	52	58		2.70		22		
1	34	1.58	38	39	37	208	1.72	9.67	22	10	10
2	59	2.74	66	67	64	200	2,98	3.07	22	10	10
3	53	2.47	54	54	49		2.28		22		
4 5	44	1.47	38	40	39	90	1.30	3.00	30	3	4
5	53	1.77	52	52	51	50	1.70	0.00	30	~	0.70
TK - 5	282	8.60 3.23	340	344	339	339					
TOTAL	282	11.84	340	344	339	339	12.67	9		15	14

## **Enrollment Data**

#### •For Secondary Schools

Classrooms 800 Square Feet and greater will be considered an "Available Classroom". On the color coded survey plan they can occur as BASIC CLASSROOM (Orange); SPECIALITY CLASSROOM (Light Blue); SCIENCE (Yellow).

If the rooms are being used for instruction and they are 799 Square Feet and under, they will be considered a "Small Room", with a different Color Code. Provide a description in the keynote as to its current use.

#### •For Elementary Schools

Classrooms 720 Square Feet and greater will be considered an "Available Classroom". On the color coded survey plan they can occur as BASIC CLASSROOM (Orange); SPECIALITY CLASSROOM (Light Blue); SCIENCE (Yellow).

If the rooms are being used for instruction and they are 719 Square Feet and under, they will be considered a "Small Room", with a Different Color Code. Provide a description in the keynote as to its current use.

#### For Span and other types of Schools

Identify what age group the space is used for the majority of the day – use rules above for Secondary Schools and Elementary Schools. Provide a description in the keynote as to its current use.



#### Cypress Elementary I Survey

4200 Kimber Drive I Newbury Park , CA 91320

Conejo Valley Unified School District

April 5, 2017

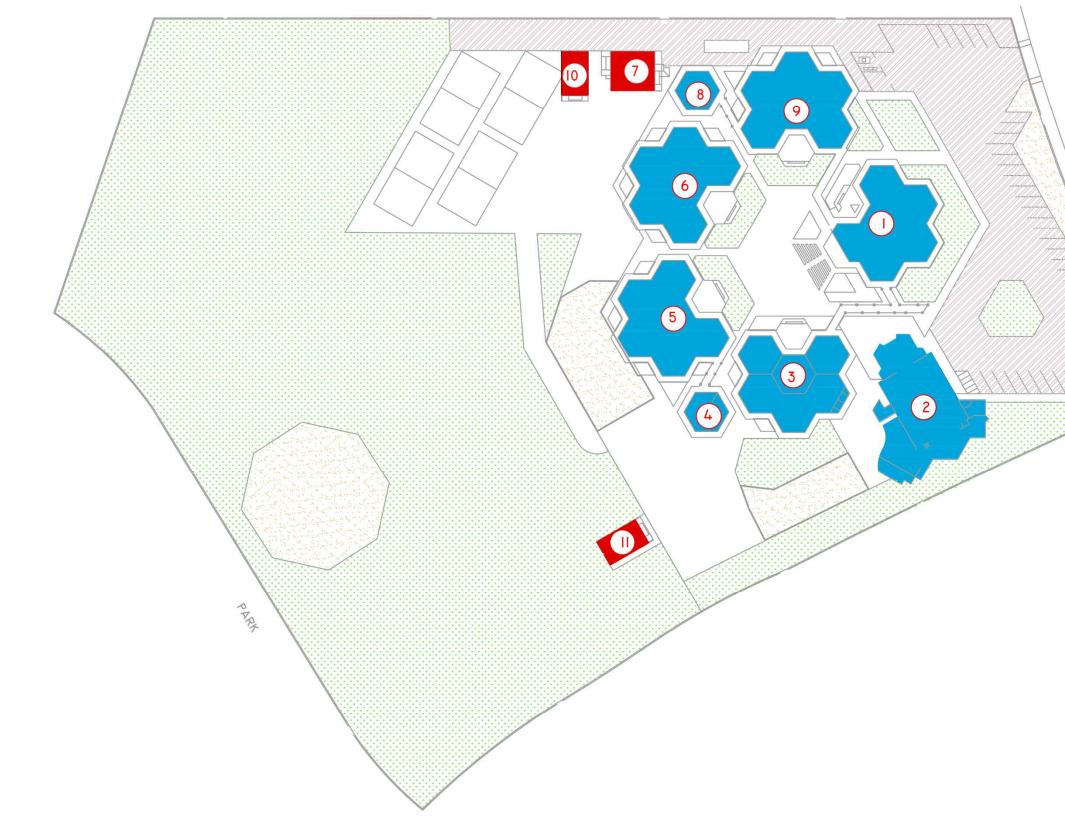
	Location (	Code: 11-0	070	Campus S	ummary						
Site Information	Totals			Total Planned	d Site Capac	ity:	Totals				
Current Useable Area:	9.1 Acres			Current Enroll	ment:		3	335			
Current Playground Area:	6.44 Acres			Planning 2-Se	mester Capa	acity:	5	40			
				Enrollment to	use for Planr	ning	3	03			
Playground Area Required:	1.46 Acres										
	Current Clas	srooms		Potential Clas Classrooms	ssrooms + (	Current	Classrooms identified by the school.				
Classroom Status for School:	Permanent	Portable	Totals	Permanent	Portable	Totals	Permanent	Portable	Tota		
Available Classrooms 720 Square Feet or greater:	18	0	18	25	2	27	18	0	1		
Available Small Rooms 719 Square Feet or smaller:	0	0	0	0	0	0	0	0			
Totals:	18	0	18	25	2	27	18	0	1		

## Analysis:

The majority of buildings at Cypress Elementary School are original to the campus, with three portable buildings added for various uses between 1998 and 2005. These buildings appear to have changed in use since their installation. While there is little deviation between the observed uses and the previously recorded uses of the spaces, some classrooms appear to function as classroom support rather than classrooms occupied full-time.

## Instructional & Campus Summary

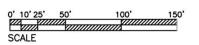






Cypress Elementary I *Survey* 4200 Kimber Drive I Newbury Park , CA 91320 Conejo Valley Unified School District

Existing Campus Plan






CYPRESS	ELEMENTARY - LEGEND
25	Building Number
	Permanent
	Portable



School District	Street		Zip Code	School District	Building Rating	Square	Fire Const.	Fire	Roof	Year	١	/ear Renovate	d			Vacant
Site Name	Address	City	St Plus Four	Building Name	Classification	Footage	Code	Const. Type	Туре	Built	Roof	HVAC	Electric	Plumbing	Status	Is Vacant Y/N
Cypress Elementary	4200 Kimber Drive	Newbury Park	CA 91320-4898	1 - Administration	Portable	960	5	Modified Fire Resistive	Metal	2005	2005	2005	2005	2005 C	wned and occupied by the district	N
Cypress Elementary	4200 Kimber Drive	Newbury Park	CA 91320-4898	3 - Classroom 1-6	Elementary	1,502	2	Joisted Masonry	Composition	1974	1998	2004	1994	2004 C	wned and occupied by the district	N
Cypress Elementary	4200 Kimber Drive	Newbury Park	CA 91320-4898	4 - Restroom Bldgs	Elementary	5,628	2	Joisted Masonry	Composition	1974	1998	2004	1994	2004 C	wned and occupied by the district	N
Cypress Elementary	4200 Kimber Drive	Newbury Park	CA 91320-4898	5 - Classroom 7-12	Elementary	5,628	2	Joisted Masonry	Composition	1974	1996	2004	1994	2004 C	wned and occupied by the district	N
Cypress Elementary	4200 Kimber Drive	Newbury Park	CA 91320-4898	6 - Classroom 13-18	Elementary	1,440	5	Modified Fire Resistive	Metal	1998	1998	1998	1998	1998 C	wned and occupied by the district	N
Cypress Elementary	4200 Kimber Drive	Newbury Park	CA 91320-4898	7 - Childcare	Elementary *	5,628	2	Joisted Masonry	Composition	1974	2000	2004	1994	2004 C	wned and occupied by the district	N
Cypress Elementary	4200 Kimber Drive	Newbury Park	CA 91320-4898	9 - Classroom 19-24	Elementary	960	5	Modified Fire Resistive	Metal	2005	2005	2005	2005	2005 C	wned and occupied by the district	N
Cypress Elementary	4200 Kimber Drive	Newbury Park	CA 91320-4898	10 - Child Care	Elementary *	5,408	2	Joisted Masonry	Composition	1974	2007	2004	1994	2004 C	wned and occupied by the district	N
Cypress Elementary	4201 Kimber Drive	Newbury Park	CA 91320-4899	11 - Child Care	Elementary *	5,409	3	Joisted Masonry	Composition	1975	2008	2005	1995	2005 C	wned and occupied by the district	N
Cypress Elementary	4202 Kimber Drive	Newbury Park	CA 91320-4900	12 - Child Care **	Elementary	5,410	4	Joisted Masonry	Composition	1976	2009	2006	1996	2006 C	wned and occupied by the district	N

\*Buildings noted here as elementary(permanent) are recorded in the SP3A diagrams to be portable.

\*\*Building #12 is not currently on site.



Cypress Elementary I *Survey* 4200 Kimber Drive I Newbury Park , CA 91320 Conejo Valley Unified School District

**Existing Campus Building Data** 



## **Existing Facilities:**

7 buildings over 40 years old 0 buildings between 30 and 40 years old

The oldest buildings on the campus were 42 years old at the time this survey was taken. Built with durable materials, the structural foundation, floor and wall components appear to be in good condition. The roofing across the campus is between 9 and 20 years old and the roof shingles do need to be replaced in many locations. These shingles are at the end of their life cycle though and this replacement is scheduled by the District already. Some termite damage and wood rot has been observed and should be remediated. The major building systems are between 12 and 22 years old. All portable building infrastructures are original.

## KEY NOTES



/6`

/8`

SHOWN ON SP3A DIAGRAMS AS A CLASSROOM; CURRENTLY USED AS A STORAGE ROOM.

SHOWN ON SP3A DIAGRAMS AS A CLASSROOM; INTERVENTION IN THE MORNING AND CHILDCARE IN THE AFTERNOON.

SHOWN ON SP3A DIAGRAMS AS CONFERENCE ROOM; CURRENTLY USED AS A SPEECH ROOM

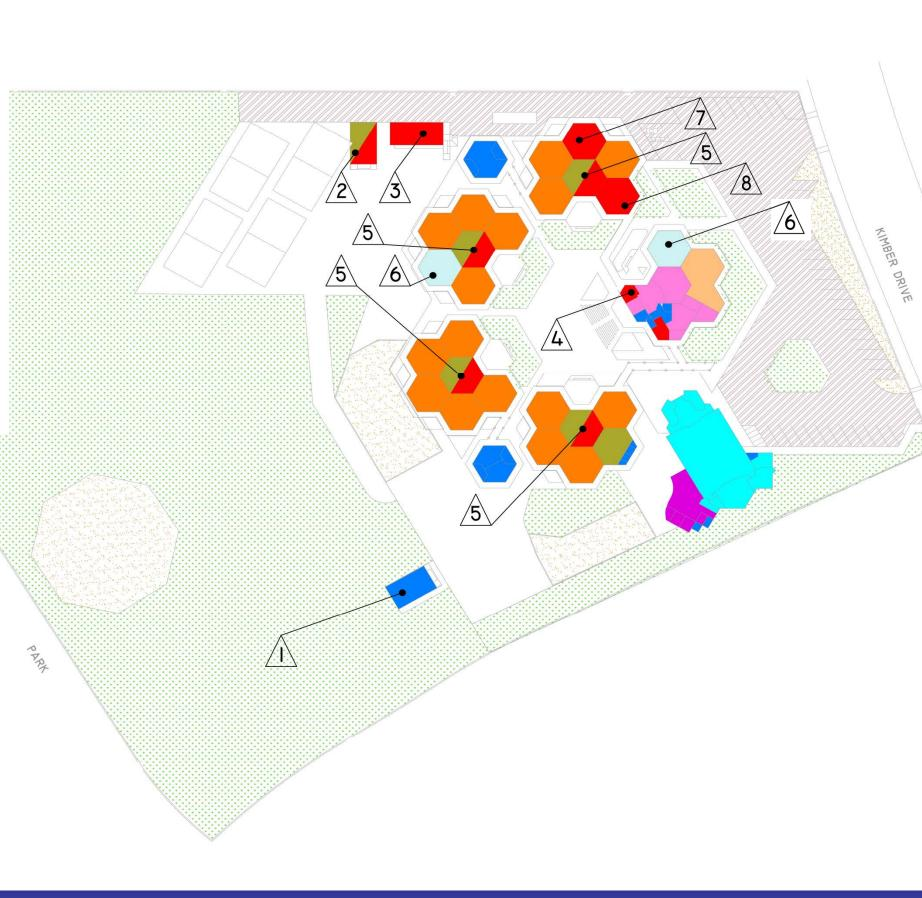
SHOWN ON SP3A DIAGRAMS AS A CLASSROOM, CURRENTLY USED AS INTERVENTION AND CLASSROOM SUPPORT


COMPUTER LAB

CHILDCARE

SHOWN ON SP3A DIAGRAMS AS A CLASSROOM; CURRENTLY USED FOR PSYCHOLOGIST AND ENGLISH LANGUAGE FACILITATOR.

LEARNING CENTER






Cypress Elementary I *Survey* 4200 Kimber Drive I Newbury Park , CA 91320 Conejo Valley Unified School District

Existing Campus Building Use - First Floor

## INTERIOR BUILDING SPACES CURRENT USES LEGEND

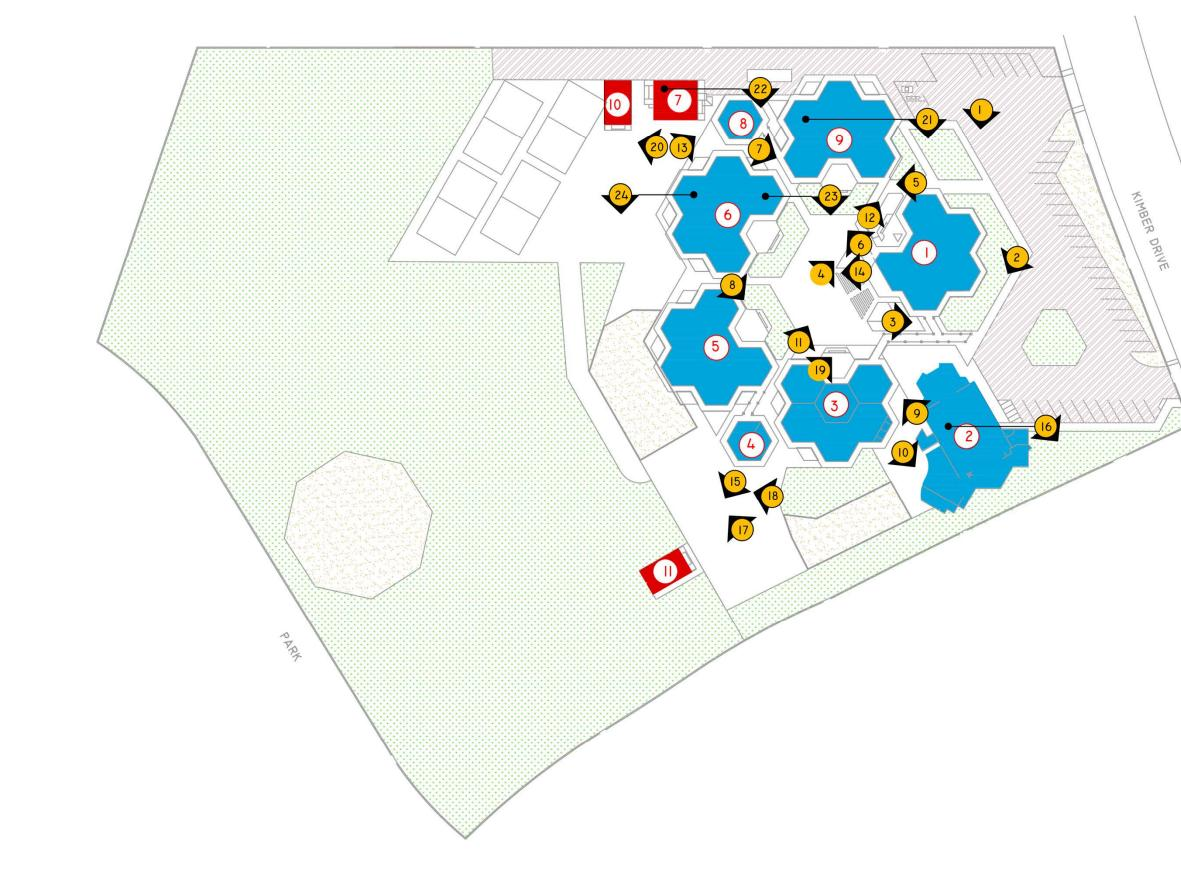
## INSTRUCTIONAL



\*INCLUDES ALL ASSOCIATED CIRCULATION AND OPERATIONAL SUPPORT AREAS.

0' 10' 25' 50' 100' 150'







Cypress Elementary I *Survey* 4200 Kimber Drive I Newbury Park , CA 91320 Conejo Valley Unified School District

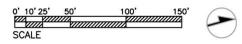
Existing Campus Image Key Map

## EXISTING SITE PLAN



PERMANENT & PORTABLE BUILDINGS

CYPRESS I	CYPRESS ELEMENTARY - LEGEND								
25	Building Number								
	Permanent								
	Portable								







**Photo 1** Building Name: Administrative Building Number: 1 View of admin building from drop off zone.



Photo 2 Building Name: Multipurpose Building Number: 2 Multipurpose building view along walkway to the campus entrance.



Photo 3 Building Name: Administrative Building Number: 1 View of entry gate from within elementary campus.



Photo 5 Building Name: Classroom Building Number: 5 & 6 View along two hexagonal classroom buildings.



Photo 6 Building Name: Classroom Building Number: 6 Classroom building with breakout exterior space wall visible.



Photo 7 Building Name: Administrative Building Number: 1 Canopy over administrative building exterior space.



Cypress Elementary I *Survey* 4200 Kimber Drive I Newbury Park , CA 91320 Conejo Valley Unified School District

## Existing Campus Images



### Photo 4

Building Name: Classroom Building Number: 6,9 Corridor between Classroom buildings 6 and 9.



## Photo 8

Building Name: Classroom Building Number: 3 Walkway between classroom and exterior breakout space.





**Photo 9** Building Name: Lunch shelter Building Number: N/A Walkway from lunch shelter area.



**Photo 10** Building Name: Lunch shelter Building Number: N/A Lunch shelter area, facing Multi-Purpose building.



Photo 11 Building Name: Administrative Building Number: 1 Administrative building with canopy and raised stage platform visible.



Photo 13 Building Name: Restroom building Building Number: 8 Hexagonal restroom building.



Photo 14 Building Name: Classroom Building Number: 5 Typical classroom building shown. **Photo 15** Building Name: Storage Building Number: 11 Previously a portable classroom.



Cypress Elementary I *Survey* 4200 Kimber Drive I Newbury Park , CA 91320 Conejo Valley Unified School District

## Existing Campus Images



## Photo 12

Building Name: Classroom Building Number: 9 Walkway between administrative building and a and classroom building.



## Photo 16

Building Name: Multi-Purpose building. Building Number: 2 Assembly space within Multi-Purpose building.







Photo 17 Building Name: Classroom Building Number: 5 View of a classroom building, with a play yard in the foreground and a portion of restroom building visible.

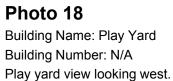




Photo 19 Building Name: Classroom Building Number: 3 Classroom building #3 has a hedge wall as a breakout exterior space.



**Photo 21** Building Name: Classroom Building Number: 9 Typical hexagonal classroom.



Photo 22 Building Name: Classroom Building Number: 7 Portable childcare classroom.



Photo 23 Building Name: Classroom Building Number: 6 Computer classroom in hexagonal space.



Cypress Elementary I *Survey* 4200 Kimber Drive I Newbury Park , CA 91320 Conejo Valley Unified School District

## Existing Campus Images



**Photo 20** Building Name: Classroom Building Number: 10 Portable classroom.




## Photo 24

Building Name: Classroom Building Number: 6 Hexagonal classroom, one wall housing a whiteboard.



Detailed information will be sent home at the Presentation Assembly September 11 at 1:40 - 2:35 pm parents welcome



Presented through the cooperative efforts of The Arts Council of the Conejo Valley, Conejo Valley Unified School District, and The Conejo Recreation & Park District.

All 3rd, 4th, and 5th grade students interested in violin:

Each semester = \$190.00 (two semesters a year)

Register ON LINE www.hillcrestarts.com 805.381.2747

In cases of financial hardship,please contact the Arts Council at 805-381-2747 or Ms. Michele at 323.559.3009.

## Weekly Schedule

Tuesdays: 11:55 - 12:25 Beginning Strings 12:25 - 12:55 Intermediate Strings



Ms. Michele Suh Wood, Instructor

Thursdays:9:55 - 10:25Beginning Strings 10:3010:25- 10:55Intermediate Strings

Classes begin Tuesday, September 29th, 2015 in Multipurpose room

# **Cypress Elementary**

The Cypress staff is committed to educating students to their potential and helping them on their way to becoming productive members of society. Cypress students will participate in a standards-based, comprehensive program that meets their individual needs in a positive, child-centered, cooperative environment fostered by parent involvement, a dedicated, caring staff and a supportive community.

Cypress students will become:

 Self-actualized learners who have mastered a challenging, core curriculum and believe themselves to be capable, significant and able to mold their future as they reflect on their personal accomplishments and direct their own thinking.

 Skillful communicators who are able to readily acquire and effectively express information, ideas, and emotions through reading, writing, speaking, listening and the use of technology.

 Problem-solvers who are able to generate practical and innovative solutions to complex intellectual and social problems using critical and creative problems-solving skills.

 Socially conscientious citizens, who are responsible for their own behaviors, are able to work collaboratively, and demonstrate honesty, empathy fairness, and respect for others as contributing citizens in their ever-enlarging world.

CVUSD

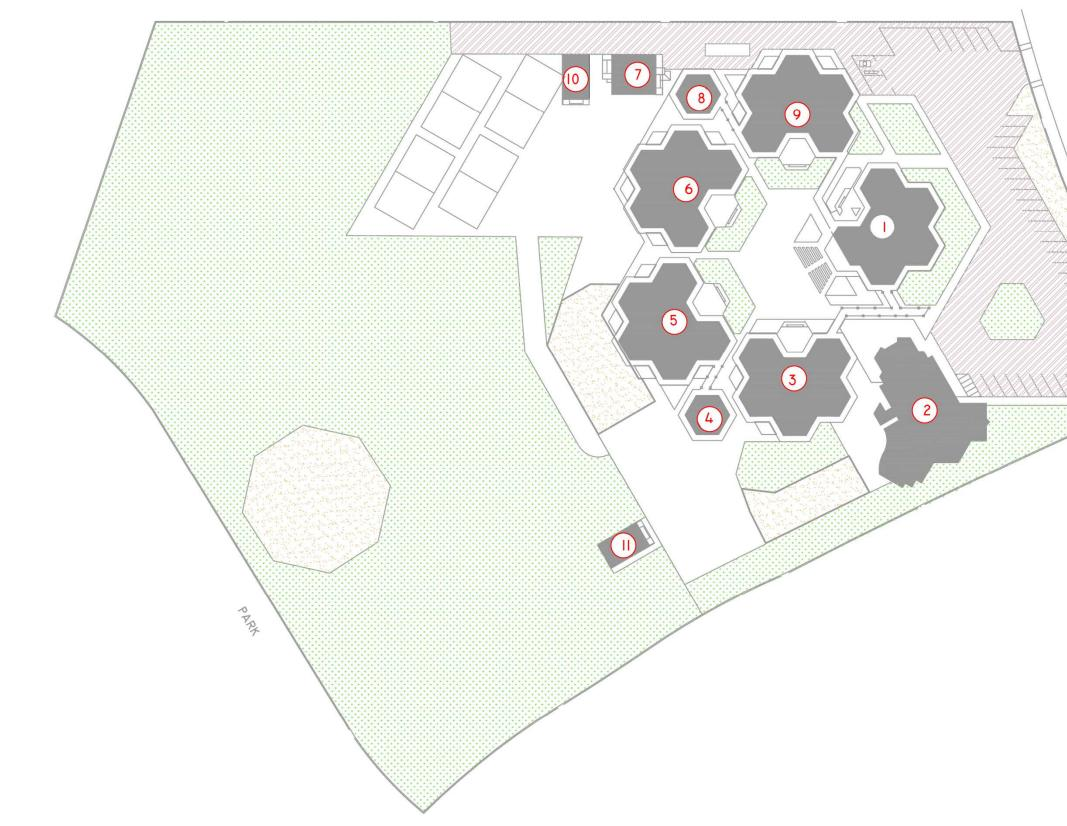
Cypress Elementary I Survey


4200 Kimber Drive I Newbury Park , CA 91320

Conejo Valley Unified School District

April 5, 2017

## **Specialized Programs**

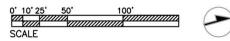





Cypress Elementary I *Survey* 4200 Kimber Drive I Newbury Park , CA 91320 Conejo Valley Unified School District

Facility Certification Requirements



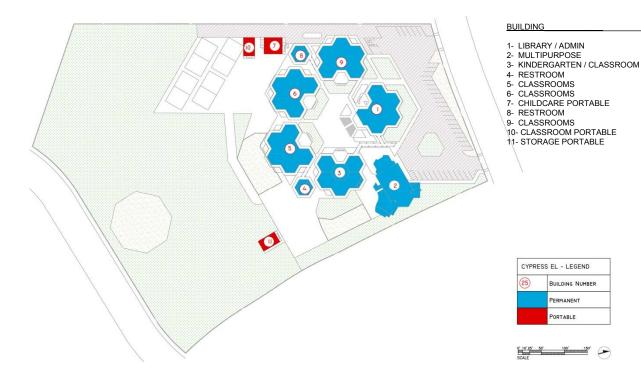




NOTE: In the District's DSA Certification documentation, Buildings #10 and #11 are noted as VOID/CANCEL.







#### Site Challenges:

Three major site challenges have been made apparent through the site survey. First, the site is challenged by the geometry of the permanent structures. While they provide great character, they also create supervision concerns and are arranged in a way that does not promote future campus expansion. Second, the location of the Multipurpose Building is challenging because it is bound by the parking lot to the north, buildings to the west, play structure to the south and edge of property line to the east. This compresses the lunch area significantly. Third, the site has little relief from the sun in the school's ample play area.

#### Site Modernization Opportunities:

Campus modernization projects are intended to improve the safety and security of the students, better the instructional and play environments, and beautify the campus internally as well as its face to the neighborhood. There are great opportunities to modernize the campus frontage along Kimber Drive, which could give the school a more prominent neighborhood presence.

The organization of the exterior spaces may be reimagined. A combination of strategically placed landscaping, diverse types of paving, and adjustment of play structures may solve the current concerns of supervision, lack of shade, undersized kindergarten play area, and improper drainage at the Restroom Building. Moreover, modernizations to the Kindergarten play structure may open up opportunities for expanding the current lunch area.

Additional built-in provisions for storage space within classrooms may permit teachers to de-clutter their teaching spaces and better utilize the window and door connections to the exterior areas.

General modernizations to keep the campus in good working condition may include upgrades to the building finishes and major building systems, some of which were over two decades old at the time the survey was taken. More efficient HVAC, plumbing and electrical systems are available today, and the school could greatly benefit from these greener technologies. ADA upgrades, including improvements to restrooms, hardware, signage, classroom plumbing fixtures, drinking fountains, and path of travel will ensure that all students, faculty and staff have access to the entire site.



Cypress Elementary I Survey 4200 Kimber Drive I Newbury Park, CA 91320 Conejo Valley Unified School District

## Site Challenges & Proposed Site Modernization Summary





Image 1: View through parking, facing the octagonal admin/library building.



Image 2: Main access point, facing the front of the drop off.



Image 3: Main access point, facing the front of the school.

BUILDING

- LIBRARY / ADMINISTRATIVE
   MULTI-PURPOSE
   KINDERGARTEN / CLASSROOM
   RESTROOM
   CLASSROOMS
   CLASSROOMS
   CHILDCARE PORTABLE
   RESTROOM
   CLASSROOMS
   10- CLASSROOM PORTABLE
   11- STORAGE PORTABLE

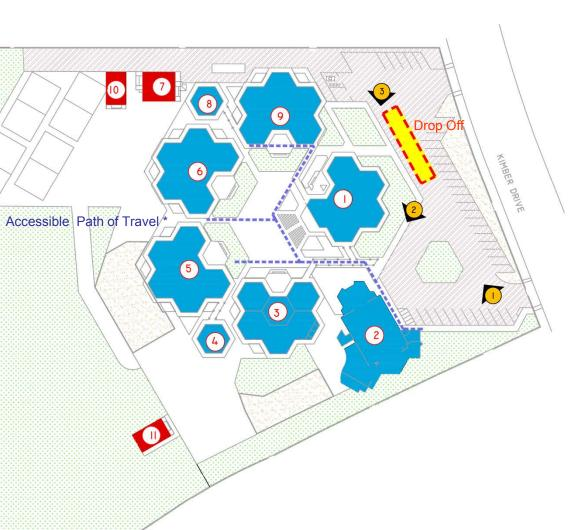




Cypress Elementary I Survey 4200 Kimber Drive I Newbury Park , CA 91320

## Drop-off Points and Circulation

PARK



10



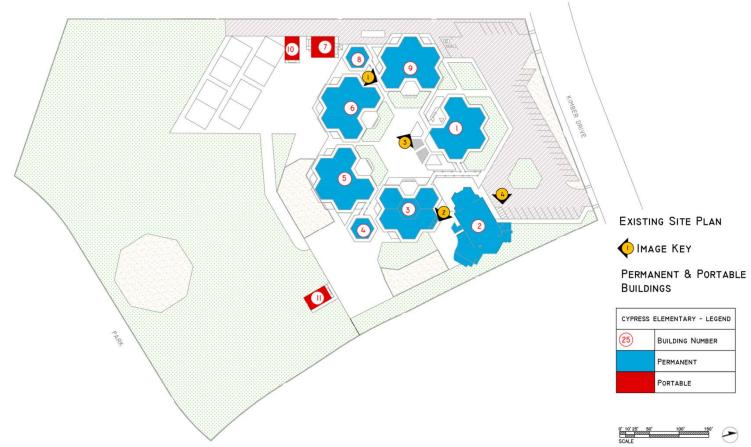




Photo 1- Uneven ground slope .





Photo 3- The exterior assembly/stage are potential trip hazard.



Cypress Elementary I Survey 4200 Kimber Drive I Newbury Park , CA 91320 Conejo Valley Unified School District

Facility Accessibility



Photo 2- Kindergarten and lunch outdoor shelter corridor presents a circulation pinch point.



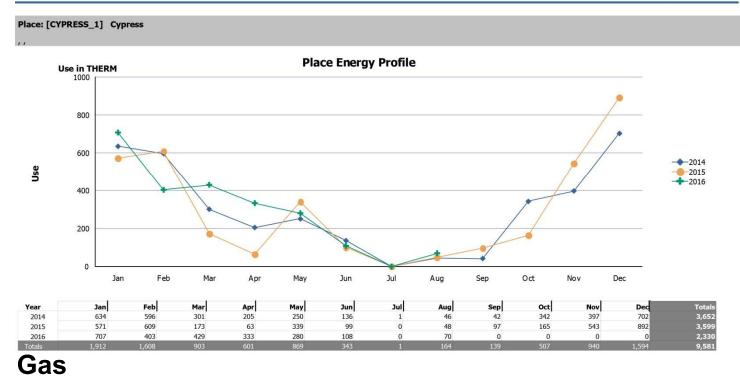
Photo 4- Some accessibility improvements from the parking area to building have recently been made.



## **Energy Use Summary**

	Use in kWh				Pla	ce Energ	y Pro
	40000						
	35000						
	30000				-		
	25000		-	$\checkmark$	-	-	
Use	20000					V	
	15000						1
	10000						1
	5000						
	o لــــــــــــــــــــــــــــــــــــ						
		Jan Fe	b Mar	Apr	May	Jun	Ju
Year	Jan	Feb	Mar	Apr	May	Jun	
2014	20,559	25,877	27,237	25,170	31,597	29,474	8,3
2015	21,205	24,845	28,160	24,727	27,964	28,631	9,0
2016	20,653	24,063	25,744	24,002	26,231	25,064	12,1
Totals	62,417	74,785	81,141	73,899	85,792	83,169	29,5

## Electrical



#### Place Energy Profile AN - 02

46.7%

12.9%

45.4%

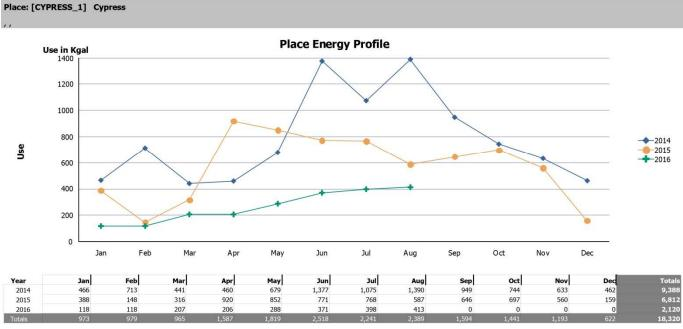
45.7%

\$2,663

\$2,771

\$5,450

\$15



\$5,701

\$119

\$6,108

\$11,928

\$3,038

\$103

\$3,337

\$6,478

## Water

[CYPRESS\_1] Cypress

Totals:

Electric

Water

Natural Gas



Cypress Elementary I Survey

12,901 KWH

552 CCF

70 THERM

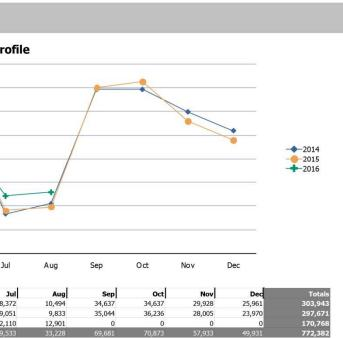
51 MMBTU

4200 Kimber Drive I Newbury Park , CA 91320

Conejo Valley Unified School District

April 5, 2017


Energy Use



Place Energy Profile AN - 02

	Core Facilities		
Item	Category	Existing Square Footage	Standard Square Footage Based on Planning 2- Semester Capacity
1	Food Prep & Serving Areas	1,465 Square Feet	1,640 Square Feet
2	Indoor Dining	4,596 Square Feet	2,160 Square Feet
	(Existing square footage includes MPR and one classroom used for indoor dining.		
3	Lunch Shelter	N/A	1,620 Square Feet
4	Multi Purpose/Assembly/Auditorium	6,231 Square Feet	3,660 Square Feet
5	Library	1,407 Square Feet	1730 Square Feet
6	Administration	2,280 Square Feet**	1,840 Square Feet * (Office Square Footage)
-		_,	
7	Gymnasium Building	N/A	N/A
8	Playground	6.44 Acres	1.47 Acres
9	Parking	39 Stalls	55 Stalls

\*\* This calculation includes the Staff Lounge in addition to the spaces listed above.



Cypress Elementary I Survey

4200 Kimber Drive I Newbury Park, CA 91320 Conejo Valley Unified School District

**Core Facilities Summary** 

#### 1. Food Prep & Serving Areas

The food preparation area is adequate, but the circulation for serving is tight.

#### 2. Indoor Dining

There is no dedicated indoor dining on the campus, however, the MPR is used by some students for lunch. On exceptionally hot days a classroom (#15) is also used for indoor lunch.

#### 3. Lunch Shelter

The exterior area available for lunch is not a fully covered lunch shelter. It is a lattice structure and there is noticeable wear on the wood framing, including isolated areas of warped or deteriorated joists.

#### 4. Multi Purpose/Assembly/Auditorium

The Multi-Purpose Room is large and has numerous support spaces associated with its' use, such as dedicated restrooms, lobby and storage.

#### 5. Library

The Library is slightly smaller than the District's standard for new construction but functions well for the school.

#### 6. Administration

The administration suite provides ample space for all required functions.

### 7. Gymnasium Building

N/A

### 8. Playground

Both hardscape and turf play areas are adequate in total across the site, however the split between transitional kindergarten and kindergarten level play areas and grade 1-5 play areas is not ideal as more area should be dedicated to the younger students. There is need across all play areas for additional shade.

#### 9. Parking

Although undersized in comparison to the district standards the number of stalls adequately serves the school's current needs.


## **Core Facilities Data**



## **Technology Summary:**

The network infrastructure has been upgraded to meet current and future needs. Each building that has an IDF is connected to the MDF via 12 strands of single mode fiber. Every classroom has two locations with two CAT6 A cables along the wall and four cables in the ceiling. A 12 port switch is installed in each classroom to accommodate additional computers. All other instructional and office spaces have newly installed CAT6 A cables. Wireless access points have been installed in all indoor instructional and office spaces in a micro-cell arrangement to ensure the ability to support a 1 to 1 student to device rollout. Outdoor wireless coverage is currently being evaluated. Switch gear that support a 10Gbps backbone and 1Gbps Power Over Ethernet connections is installed in every IDF and MDF. The current speed of the backbone is limited to 1Gbps but can be increased with new fiber optic transceivers.

Room Name	Computer	Quantity	Projector Model	Smartboard Model	Printer Model	Document Reader	Other
Classroom							
Teacher's Workroom							
Library	Dell Optx745	3			Brother DCP8060		
	Dell Optx755	2					
	Dell Optx760						
Kindergarten	Dell Optx745			ActivPanel	HP 1022n	5	5 Ipad
	Lenovo m93p						
	Intel Dual core 2 E2200						
Classroom							
Boy's Restroom							
Boy's Restroom							
Girl's Restroom							
Girl's Restroom							
Kindergarten	Lenovo m93p			ActivPanel	HP 1022n		
	Dell Optx745						
	Imac M5521						
	Dell Gx520	4					
Classroom	Lenovo m93p			ActivPanel		Lumens DC166	
	Dell Optx745						
	Intel Dual core 2 E2200	4					
Classroom	Dell Optx745			ActivPanel			
	Intel Dual core 2 E2200	4					
Classroom		NE	EC VT590, Dell 2200MP		Brother HI-5470DW	2 Lumens dc166	
Girl's Restroom							
Boy's Restroom							
Mechanical							
Women's Restroom							
Classroom	Lenovo m93p	4		ActivPanel	HP 1022n	Avervision CP-130	
	Dell Optx755						
	Hp Compaq nc6400						
	Dell Optx780						



Cypress Elementary I *Survey* 4200 Kimber Drive I Newbury Park , CA 91320 Conejo Valley Unified School District

**Campus Technology** 

Wireless AP	<b>Network Switch</b>	Remarks
	5	
Aerohive	Juniper	
Aerohive	Juniper	
Aeronive	Jumper	
Aerohive	Juniper	
Aerohive	Juniper	
	Jumper	
Aerohive	Juniper	
Aerohive		
Aerohive	Juniper	
Acronive	Juliper	



# **Technology Summary Continued:**

Room Name	Computer	Quantity	Projector Model	Smartboard Model	Printer Model	Document Reader	Other	Wireless AP	Network Switch	Remarks
Classroom	Lenovo m93p	4		ActivPanel	HP 1022n	Avervision CP-130		Aerohive	Juniper	
φ	Dell Optx780									
Classroom		2 8	pson Powerlite 83+							
Classroom	Lenovo m93p	4		ActivPanel	HP Deskjet 3054A	Avervision CP-130		Aerohive	Juniper	
	Dell Optx745									
	Dell Optx760									
Classroom	Lenovo m93p	4		ActivPanel	HP 1022n			Aerohive	Juniper	
	Dell Optx745									
Classroom		Ep	son Powerlite 83+		HP M252dw, HP 1022n			Aerohive		
Classroom	Lenovo m93p	4		ActivPanel	HP M201dw	Avervision CP-130		Aerohive	Juniper	
	Dell Optx760	2								
	Dell Optx780									
Classroom	Dell Optx780	40 Ep	son Powerlite s1+	ActivPanel	Xerox Phaser3320			Aerohive		
	Lenovo m93p									
Classroom	· · ·							Aerohive		
Classroom	Lenovo m93p	3		ActivPanel	HP 1022n	Avervision CP-130		Aerohive	Juniper	
	Dell Optx760									
	Dell Optx745	2								
	Dell Optx780									
Classroom	Lenovo m93p	4		ActivPanel	HP 1022n	Avervision CP-130		Aerohive	Juniper	
	Dell Optx780									
Classroom	Hp Compaq nc6400							Aerohive		
Child Care	ii									
Girl's Restroom										
Boy's Restroom										
Mechanical										
Men's Restroom										
Classroom	Lenovo m93p	3		ActivPanel	HP 1022n	Avervision CP-130	5 Acer ZHN Chromebook	Aerohive	Juniper	
	Dell Optx780									
Classroom	Lenovo m93p	3		ActivPanel		Avervision CP-130		Aerohive	Juniper	
	Dell Optx780									
Classroom	Dell Optx780	Ep	son Powerlite 83+		HP 1022n	Avervision CP-130		Aerohive		
Classroom	Lenovo m93p	4		ActivPanel	Brother MFC-440CN	Avervision CP-130		Aerohive	Juniper	
	Dell Optx745								•	
	Hp Compaq nc6400									
	Dell Gx520									
Classroom	Dell Optx390			ActivPanel	Dell 2330dn	Avervision CP-130		Aerohive	Juniper	
	Dell Optx380	3								
Classroom		-			Dell c1760nw					
					• • • • • • • • • • • • • • • • •					



Cypress Elementary I Survey

4200 Kimber Drive I Newbury Park , CA 91320

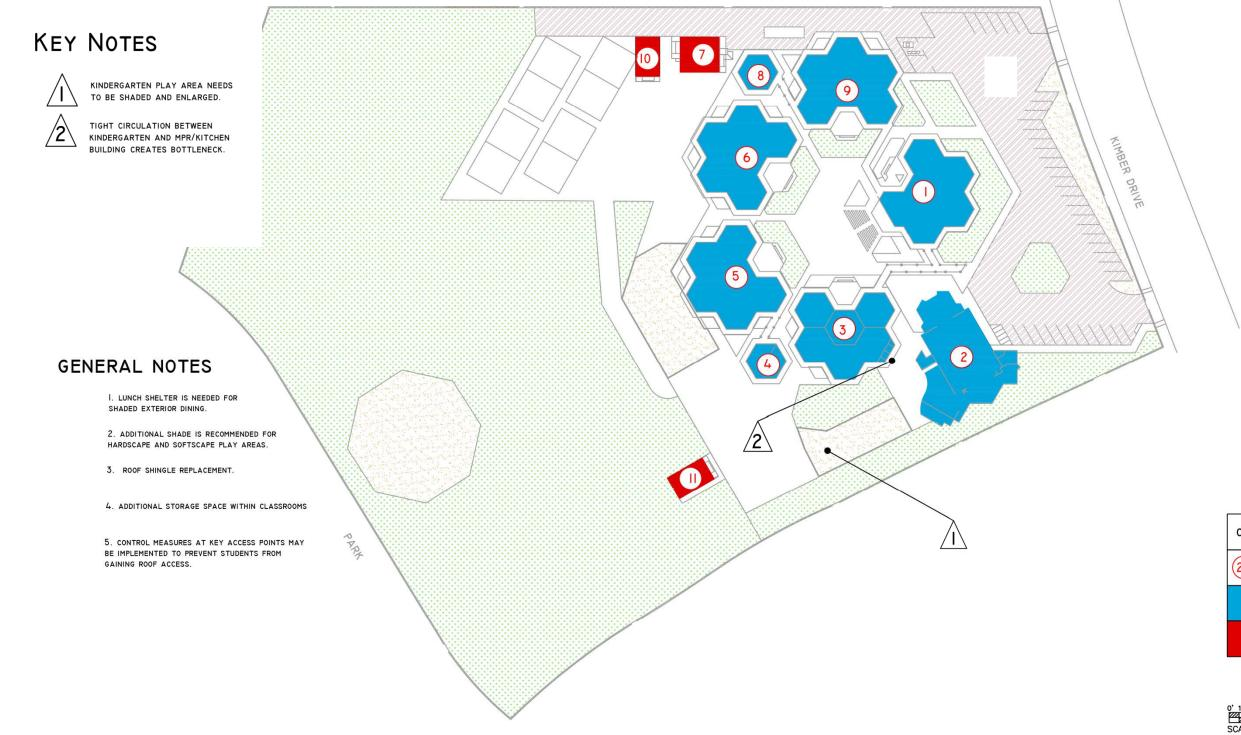
Conejo Valley Unified School District


April 5, 2017

## Campus Technology

rechnology

## **Observations Summary:**





Cypress Elementary I *Survey* 4200 Kimber Drive I Newbury Park , CA 91320 Conejo Valley Unified School District

## **Observations Summary**

CYPRESS ELEMENTARY - LEGEND				
25	Building Number			
	Permanent			
	Portable			

0' 10' 25  $( \mathbf{P} )$ 

